





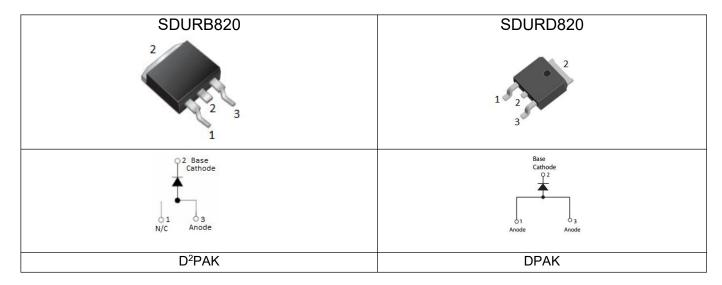
# SDURB820/SDURD820 ULTRAFAST RECTIFIER

#### **Applications**

- Antiparallel diode for high frequency switching devices
- Anti saturation diode
- Snubber diode
- Free wheeling diode in converters and motor control circuits
- Rectifiers in switch mode power supplies (SMPS)
- Inductive heating and melting
- Uninterruptible power supplies (UPS)
- Ultrasonic cleaners and welders

#### **Features**

- Ultra-Fast Switching
- High Current Capability
- Low Reverse Leakage Current
- High Surge Current Capability
- Plastic Material has UL Flammability Classification 94V-O
- "-A" is an AEC-Q101 qualified device
- Terminals finish: 100% Pure Tin
- This is a Pb Free Device
- All SMC parts are traceable to the wafer lot
- Additional testing can be offered upon request



#### **Maximum Ratings:**

Characteristics	Symbol	Condition	Max.	Units
Peak Repetitive Reverse Voltage Working Peak Reverse Voltage DC Blocking Voltage	V <sub>RRM</sub> V <sub>RWM</sub> V <sub>R</sub>	-	200	V
Average Rectified Forward Current	I <sub>F (AV)</sub>	50% duty cycle @Tc=105°C, rectangular wave form	8	Α
Peak One Cycle Non-Repetitive Surge Current	I <sub>FSM</sub>	8.3ms, Half Sine pulse	80	А

- China Germany Korea Singapore United States
  - http://www.smc-diodes.com sales@ smc-diodes.com •







#### **Electrical Characteristics:**

Characteristics	Symbol	Condition	Тур.	Max.	Units
Forward Voltage Drop*	V <sub>F1</sub>	@ 8A, Pulse, T <sub>J</sub> = 25 °C	1.01	1.2	V
	V <sub>F2</sub>	@ 8A, Pulse, T <sub>J</sub> = 125 °C	0.91	1.1	V
Reverse Current*	I <sub>R1</sub>	$@V_R = \text{rated } V_R$ $T_J = 25  ^{\circ}\text{C}$	0.05	5	μA
	I <sub>R2</sub>	$@V_R = \text{rated } V_R$ $T_J = 125  ^{\circ}\text{C}$	30	500	μΑ
Reverse Recovery Time	t <sub>rr</sub>	I <sub>F</sub> =500mA, I <sub>R</sub> =1A,and I <sub>m</sub> =250mA	31	35	ns

<sup>\*</sup> Pulse width < 300 µs, duty cycle < 2%

# **Thermal-Mechanical Specifications:**

Characteristics	Symbol	Condition	Specification	Units
Junction Temperature	TJ	-	-55 to +150	°C
Storage Temperature	T <sub>stg</sub>	-	-55 to +150	°C
Typical Thermal Resistance Junction to Case	R <sub>0</sub> JC	DC operation, Mounted on FR4 Board	3	°C/W
Typical Thermal Resistance Junction to Ambient	$R_{ heta JA}$	DC operation, Mounted on FR4 Board	34	°C/W
Case Style	D <sup>2</sup> PAK/ DPAK			

## **Tube Specification**

Device	Package	Weight	Shipping
SDURB820	D <sup>2</sup> PAK	1.85g	800pcs / reel
SDURB820TR	D <sup>2</sup> PAK	1.85g	800pcs / reel
SDURD820	DPAK	0.39g	2500pcs / reel
SDURD820TR	DPAK	0.39g	2500pcs / reel

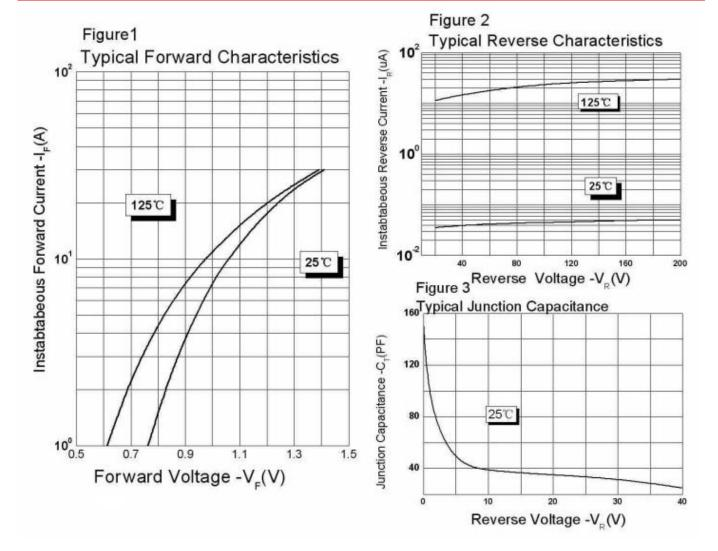
For information on tape and reel specifications, including part orientation and tape sizes, please refer to our tape and reel packaging specification.







# **Ratings and Characteristics Curves**



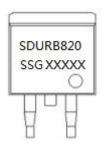
<sup>•</sup> http://www.smc-diodes.com - sales@ smc-diodes.com •







### **Marking Diagram**





#### Where XXXXX is YYWWL

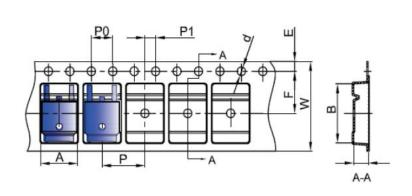
SDUR = Device Type B/D = Package type 8 = Forward Current (8A) 20 = Reverse Voltage (200V) SSG = SSG

YY = Year WW = Week L = Lot Number

Cautions: Molding resin

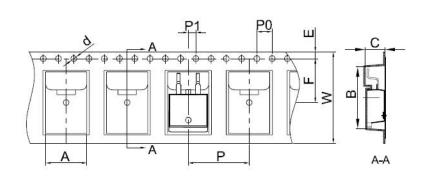
Epoxy resin UL:94V-0

### **Carrier Tape & Reel Specification DPAK**



SYMBOL	Millimeters			
STWBOL	Min.	Max.		
Α	6.80	7.00		
В	10.40	10.60		
С	2.60	2.80		
d	Ф1.45	Ф1.65		
E	1.65	1.85		
F	7.40	7.60		
P0	3.90	4.10		
Р	7.90	8.10		
P1	1.90	2.10		
W	15.90	16.30		

## Carrier Tape & Reel Specification D<sup>2</sup>PAK



SYMBOL	Millime	ters
STWIDOL	Min.	Max.
Α	10.70	10.90
В	16.03	16.23
С	5.11	5.31
d	1.45	1.65
E	1.65	1.85
F	11.40	11.60
P0	3.90	4.10
Р	15.90	16.10
P1	1.90	2.10
W	23.90	24.30

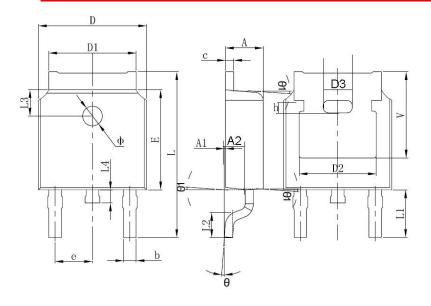
- China Germany Korea Singapore United States
  - http://www.smc-diodes.com sales@ smc-diodes.com •





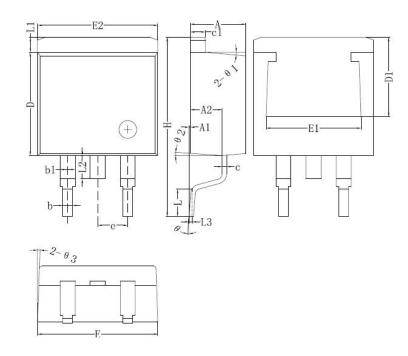


#### **Mechanical Dimensions DPAK**



SYMBOL	Dimensions in millimeters			
	Min.	Тур.	Max.	
Α	2.18	-	2.39	
A1	-	-	0.13	
b	0.64	-	0.89	
С	0.46	-	0.89	
D	6.35	-	6.73	
D2	4.32	-	-	
E	5.97	6.10	6.22	
е	2.29BSC			
L	9.40	-	10.41	
L2	1.40	1.52	1.78	
L4	-	-	1.02	
Θ	0°	-	10°	
V	5.21	_	_	

## **Mechanical Dimensions D<sup>2</sup>PAK**



Symbol	Dimensions in millimeters		
<b>-</b> - <b>J.</b>	Min.	Max.	
Α	4.06	4.83	
A1	0	0.26	
b	0.51	0.99	
b1	1.14	1.78	
С	0.31	0.74	
c1	1.14	1.65	
D	8.38	8.65	
D1	6.86		
E1	6.22		
E2	9.65	10.67	
е	2.54BSC		
Н	14.60	15.88	
L	1.78	2.80	
L1	-	1.68	
L2	-	1.78	
L3	0.255BSC		
Θ	0	8°	

- China Germany Korea Singapore United States
  - http://www.smc-diodes.com sales@ smc-diodes.com •







#### DISCLAIMER:

- 1- The information given herein, including the specifications and dimensions, is subject to change without prior notice to improve product characteristics. Before ordering, purchasers are advised to contact the SMC Diode Solutions sales department for the latest version of the datasheet(s).
- 2- In cases where extremely high reliability is required (such as use in nuclear power control, aerospace and aviation, traffic equipment, medical equipment, and safety equipment), safety should be ensured by using semiconductor devices that feature assured safety or by means of users' fail-safe precautions or other arrangement.
- 3- In no event shall SMC Diode Solutions be liable for any damages that may result from an accident or any other cause during operation of the user's units according to the datasheet(s). SMC Diode Solution assumes no responsibility for any intellectual property claims or any other problems that may result from applications of information, products or circuits described in the datasheets.
- 4- In no event shall SMC Diode Solutions be liable for any failure in a semiconductor device or any secondary damage resulting from use at a value exceeding the absolute maximum rating.
- 5- No license is granted by the datasheet(s) under any patents or other rights of any third party or SMC Diode Solutions.
- 6- The datasheet(s) may not be reproduced or duplicated, in any form, in whole or part, without the expressed written permission of SMC Diode Solutions.
- 7- The products (technologies) described in the datasheet(s) are not to be provided to any party whose purpose in their application will hinder maintenance of international peace and safety nor are they to be applied to that purpose by their direct purchasers or any third party. When exporting these products (technologies), the necessary procedures are to be taken in accordance with related laws and regulations..